


MIRAGE 5

The **Mirage 5** has all the space you and your family need for that time away from home. The spacious lounge area has fixed L-shaped seating with bright, modern curtains adding to the airy feel. The fitted furniture houses an impressive electric flame effect fire. The dining area between the lounge and kitchen features a fixed wood-effect dinette and bench seating with removable cushions. The kids will love their evening meal here. For total peace of mind all our holiday homes and lodges come with a **COMPREHENSIVE** WARRANTY See page 7 for further details









The **Mirage 5** has a spacious fitted kitchen with an expansive feel with its light wood-effect cabinets. The kitchen is specified with oven and 4 ring gas hob with electric ignition as standard. It is the perfect space to cook for family and friends with storage for all your ingredients.







The Mirage 5 illustrated is the 35ft x 12ft -2 bedroom. This model is shown is finished in champagne aluminium cladding with white PVC windows and doors and includes optional front sliding patio doors.

Note: Deluxe bedding set, lounge scatters, TV and interior accessories are for display purposes only.





The **Mirage 5** master bedroom is spacious and stylishly appointed with a 4ft 6in double bed. A fixed dressing table with mirror above complement the overbed cupboard, shelf storage and fixed bedside shelving.





MIRAGE 5



The **Mirage 5** is available in 2 and 3 bedroom models and the second and third bedrooms feature twin single beds and ample wardrobe space and plenty of additional storage in the overbed cupboards and shelving.

The main bathroom has a large shower cubicle, wash basin, WC and extractor fan.

The 32ft and 35ft versions of the **Mirage 5** benefit from an ensuite to the master bedroom with fitted washbasin and WC.



ULTRAWARM

For further details

Everything you need for the perfect holiday getaway.





You can't beat a good oldfashioned day out at the seaside and the Mirage is your perfect base to explore all the nearby beaches.







Model illustrated 35ft x 12ft – 2 bed

- (A) **Lounge** with L-shaped sofa and electric fire with modern black surround.
- (E) **Ensuite** with wash basin and WC.
- B Dining Area with freestanding dining table and bench seats.
- F Master Bedroom
 with double bed, fitted
 wardrobes, overbed
 storage and dressing table
 with stool.
- C **Kitchen** with integrated oven, grill, 4 ring hob and extractor hood.
- G **Twin Bedroom** with single beds, bedside tables and wardrobe.
- D Main Bathroom with wash basin, shower cubicle, WC and extractor fan.









STANDARD FEATURES

Lounge

Lounge	
L-shaped fixed lounge seating (with pull out bed)	~
Electric fire	~
Kitchen	
Integrated electric oven and grill	~
4 ring gas hob with electric extractor hood	~
Appliance shelf and socket	~
Dining Area	
Fixed dinette	~
Bathroom(s)	
Ensuite to master bedroom (32ft - 36ft models only)	~
Extractor fan to main bathroom	~
Throughout	
Low energy lighting	~
Socket with USB port	~
Exterior	
Exterior light	~

POPULAR OPTIONS

Winter warm pack
Ultrawarm insulation
Front sliding doors
Fully galvanised chassis
Pre galvanised chassis
Upgrade to graphite windows
Environmental colours
Environmental colours complete with graphite windows & doors
Rigid PVC cladding white windows
Rigid PVC cladding colour windows
Canexel cladding white windows
Canexel cladding coloured windows
Timber cladding oak windows
Freestanding fridge (under counter)
Integrated fridge freezer
Integrated microwave
Integrated dishwasher
Integrated washer/dryer
Integrated washing machine
Re-circulating cooker extractor
Freestanding table & chairs

Coffee table

Lounge scatter cushions Wall mounted TV point in lounge Plinth heaters & heated towel rails Lift up double bed (gas strut) base Gazunder twin bed TV points & co-ax to bedrooms Standard bedding set Deluxe bedding set

*Only 1 full size appliance per model

WINTER WARM PACK

to include Central heating Double glazing Extra insulation

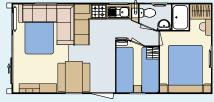
Please take a moment to choose which options you would like to be included in your new Atlas Mirage.

You can tick the appropriate box, which will help you specify your new holiday home.

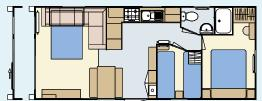
Please see the matrix on page 66 for a comprehensive list of options.



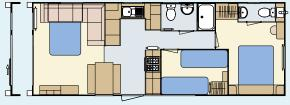
FLOOR PLANS



26 x 12 – 2 bedroom/6 berth



28 x 12 – 2 bedroom/6 berth



32 x 12 – 2 bedroom/6 berth