

DEBONAIR 9 (ACCESS)

The **Debonair 9 (Access)** takes its design cues from the ever successful Debonair.


The spacious living area has a freestanding L-shaped suite with country-style fabric including contrasting scatter cushion and features a log burner effect

electric fire as a focal point with socket for a wall mounted TV above.

The freestanding dining table with its 4 chairs has ample space around to easily accommodate wheelchair users.

For total
peace of mind all
our holiday homes
and lodges come
with a
COMPREHENSIVE
WARRANTY
See page 7 for
further details














The **Debonair 9 (Access)** illustrated is the 39ft x 12ft – 2 bed. This model has windows and doors finished in white PVC and features light grey aluminium cladding.

Note: Deluxe bedding set, lounge scatters, TV and interior accessories are for display purposes only.







Wide corridors lead to the **Debonair 9 (Access)**

master bedroom with its contemporary fitted furniture, wall mounted headboard and kingsize bed. This bedroom has been designed with ease of use in mind including an assisted hoist above the bed.









The second bedroom in the **Debonair 9 (Access)** features two 3ft single beds with wall mounted headboards, built in wardrobes.

The **Debonair 9 (Access)** has a full wet room with unrestricted shower

unrestricted shower access for wheelchair users including wall mounted shower seat and shower curtain.

Grab handles and rails are provided within the shower area, and around the high pan toilet and lower height washbasin with mirror above.



The **Debonair 9 (Access)**

has everything you would expect in an Atlas holiday home but with many additional features that allow wheelchair users and their families to enjoy a fantastic worry-free break.





Holiday home living is the perfect opportunity to take up that to hobby that you've never had time for before. So set that inner artist free – there's bound to be a great landscape right outside your door.





- (A) **Lounge** with freestanding L-shaped suite, log burner-effect electric fire.
- **D Twin Bedroom** with two single beds, wardrobes and bedside table.
- Kitchen featuring low height work surfaces and sink with integrated oven, grill, 5-burner hob, extractor hood and fridge freezer.
- (E) **Wetroom** with unrestricted shower access for wheelchair users, shower seat and shower curtain. High pan WC, washbasin and extractor fan along with grab handles and rails.
- © **Dining Area** with freestanding dining table and 4 chairs with ample space for wheelchair users.
- (F) Master bedroom kingsize bed with two bedside tables with assisted hoist above bed.







STANDARD FEATURES

Lounge Freestanding L-shape suite with stag and bolster cushions (with pull out bed) Lounge scatter cushions TV point above fireplace Kitchen Integrated fridge freezer Electric oven and grill 5 ring hob with electric extractor hood Low height work surfaces Appliance shelf and socket **Dining Area** Freestanding table and chairs Bathroom(s) Exterior fan Full wet room facility with support handles **Master Bedroom** Access hoist above bed Overbed reading lights Twin Bedroom(s) 3ft single mattresses Throughout Sockets with USB port Low energy lighting Wide, low threshold entrance door Wide corridor access

POPULAR OPTIONS

Winter warm pack
Ultrawarm insulation
Fully galvanised chassis
Pre galvanised chassis
Upgrade to graphite windows
Environmental colours
Environmental colours complete with graphite windows and doors
Rigid PVC cladding white windows
Rigid PVC cladding colour windows
Canexel cladding white windows
Canexel cladding coloured windows
Timber cladding oak windows
Integrated microwave
Integrated dishwasher*
Integrated washer/dryer*
Integrated washing machine*
Coffee table
Lounge footstool
Plinth heaters & heated towel rails
Lift up double bed (gas strut) base
TV points & co-ax to bedrooms
Standard bedding set
Deluxe bedding set

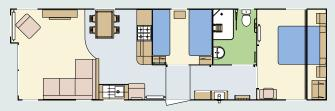
^{*}Only 1 full size appliance per model

WINTER WARM PACK

to include

Central heating Double glazing Extra insulation

FLOOR PLANS



40 x 12 - 2 bedroom/6 berth

Please take a moment to choose which options you would like to be included in your new Atlas Debonair Access.

You can tick the appropriate box, which will help you specify your new holiday home.

Please see the matrix on page 66 for a comprehensive list of options.